

Poe, the Panther Librarian, will answer all of your student's research questions while providing the following:

INFORMATION LITERACY

- Regularly scheduled discussions on various information literacy topics
- Virtual office hours
- Answer student research questions

DISCUSSION TOPICS

- Picking a topic
- Database access & tips
- Scholarly/peer-reviewed journals
- Citation help & avoiding plagiarism
- Fake news
- Web research & evaluation
- Career resources
- Assignment reminders
- Research help reminders

DIGITAL LEARNING TOOLS

- Handouts / Research Guides
- Regular discussions & reminders
- Tutorials
- Assessments
- One-on-one contact with a team of librarians

Get Started: 2 Easy Steps!

Step 1: Add PoePanther

- In your class navigation, click on "People"
- Click on "+People"
- Click on "Login ID" and type "Poepanther"
- · Change role to "Librarian" and click on "Next"
- · Click on "Add users"

Step 2: Publish Discussions

- Discussions will be added to your class(es)
- A team of librarians, a.k.a. "Poe" will maintain these discussions, answering student questions
- Publish and/or move the discussions to modules, pages, or wherever you see fit



Visit http://libguides.chaffey.edu/instruction for more information.



909-652-6808



library@chaffey.edu











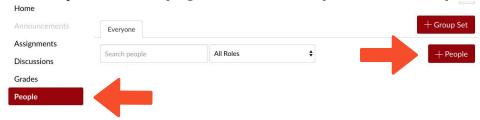




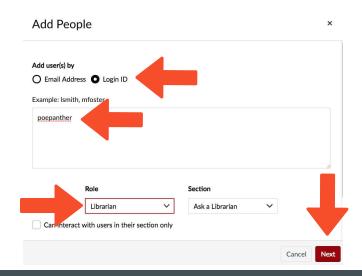


STEP 1: Add Poe Panther to your Canvas Course Page

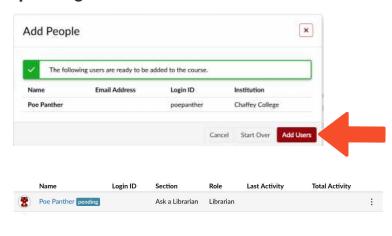
1. Go to your course page. Click on "People" then "+People".



2. Select "Login ID", type in "poepanther", select the "Librarian" role and click "Next".



3. Click on "Add Users". Poe will be "pending" until we confirm. You're all set!



STEP 2: How to publish discussions & integrate Poe Panther

Posts will automatically be added, unpublished (unless you request otherwise):

Ask Poe, the Panther Librarian: Meet Poe, the Panther Librarian! All Sections Last post at Aug 23 at 9:50am

Not published students will not see this post

To publish, click on the



icon so that it becomes the



icon:

Ask Poe, the Panther Librarian: Meet Poe, the Panther Librarian!

All Sections

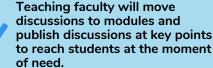
students will see this post & be able to interact with Poe

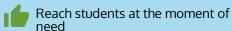
3 Ways to Integrate Poe's Discussions

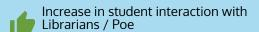


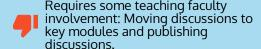
(Recommended)

Posts will be added unpublished.









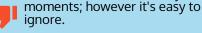


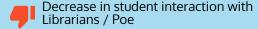
Posts will be added published.

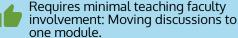
Teaching faculty will move discussions into a module or page, so that students have one dedicated spot for research help.



It will always be there, so students will have access to it at key





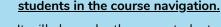




Posts will be added published.

Published -

Discussions will stay in the discussions area. <u>Teaching faculty</u> will need to make sure the "Discussions" link is available for



It will always be there, so students will have access to it at key

